## HEAVY-DUTY FORKLIFTS 16 t-32 t





## DON'T ACCEPT ANYTHING LESS.

#### **QUALITY CHANGES THE WORLD**

SANY has the ambition and the resources to provide the market with refreshing alternative products developed and manufactured to the highest European standards and requirements. Quality, reliability and top customer service are our guiding principles. The SANY Europe team accompany every project from development through to delivery. Having highly satisfied customers is our priority.

#### 5-YEAR WARRANTY ON PORT MACHINERY FROM 2018\*

- Prevents unplanned costs for reliabilitybased repairs during the first
  5 years/10,000 operating hours.
- When SANY is prepared provide 5-years warranty, it must be very confident of the reliability of its products.

#### EXTENSIVE EXPERIENCE IN MOBILE HEAVY-DUTY MACHINERY

- No other manufacturer of heavy-duty forklifts and reach stackers has produced as many vehicles.
- Many opportunities for ongoing product improvement have been implemented.
- Mobile heavy-duty machinery have been designed and adapted to a wide range of applications.

#### SANY IS ONE OF THE WORLD'S LARGEST MANUFACTURERS OF HEAVY-DUTY LIFTING VEHICLES

- Customers gain from high-volume production. What is standard equipment at SANY, comes only as an extra from competitors.
- Line production is more efficient. Routine and optimisation improves production quality.

#### IN-HOUSE STEEL ENGINEERING FOR COMPONENT DURABILITY

- Frames, masts and fork carriers are developed, tested and manufactured within SANY facilities. This allows full quality control and fast improvement cycles.
- Many of the SANY heavy-duty forklifts have proven their durability in harsh conditions in large Asian ports and have already been in operation for several 10,000 hours without any signs of fatigue.



## **YOUR BENEFITS.**

SANY dedicates particular importance to the vital features of operator comfort and safety. The cabin is ergonomic and spacious allowing effortless operation. Redundant CAN BUS technology is used throughout the vehicle's control system to guarantee optimum availability and reliable operation. The vehicles are designed for easy maintenance via easy access service points. Durable and proven brand components combined with intelligent and state-of-the-art technology make SANY forklifts a cost-effective and highly reliable product.

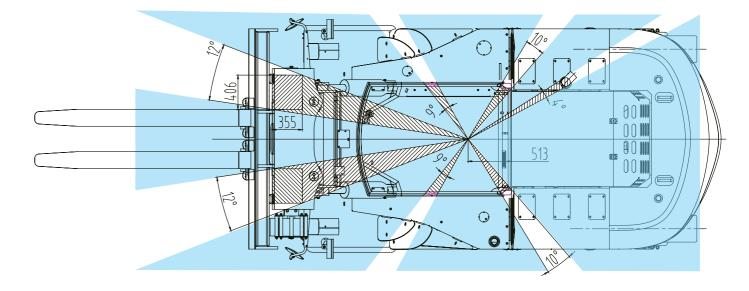




**OPERATOR INFORMATION SYSTEM** Displays important information in real time.



**CAN BUS JOYSTICK WITH CAN SAFETY** Easy operation.



# **ELECTRICALLY TILTING**

**OPERATOR CABIN** For easier maintenance.



#### **HEAVY-DUTY FORKLIFTS OPERATOR CABIN**

#### 293° VISIBILITY

Forward visibility and visibility through the front side windows is virtually unrestricted. SANY's intelligent cabin design means no A-pillars are required. The front windscreen joins to the side and roof windows via special seals. The resulting excellent visibility aids safe operation.

#### EASY ENTRY/EXIT, **ERGONOMIC OPERATION**

The steering wheel can be height and tilt adjusted to suit the operator. The complete steering column can be pivoted forward for easy entry and exit. Pivoting is activated via a footrest without affecting steering-adjustment settings.

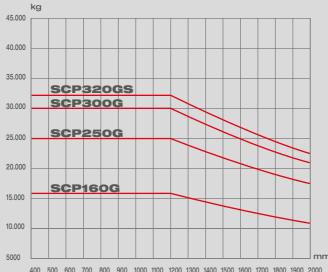
#### EASY ACCESS

Transmission and hydraulic components are easy to access by tilting the cabin. Models from SCP300G have sideways sliding cabins.

### HIGHLY CAPABLE, COMPACT DIMENSIONS.



#### LOAD CURVE GRAPH



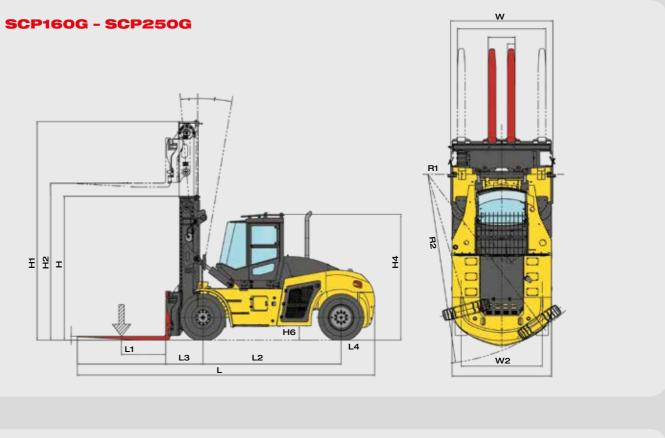
#### MODEL NAME

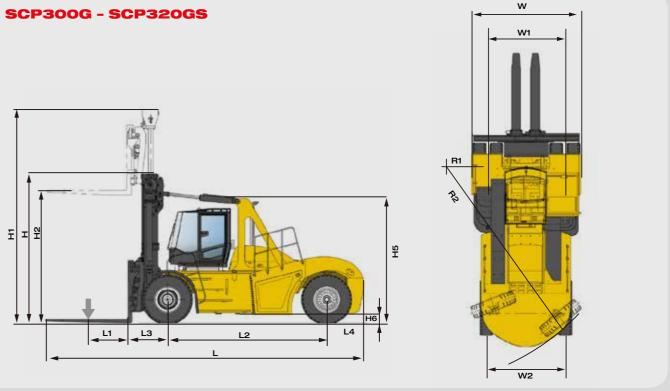


			MAIN DIMENSION	S				
	Model		SCP160G	SCP250G	SCP300G	SCP320GS		
L2	Wheel base	mm	3750	4300	45	600		
	Service Weight	kg	25500	36900	43100	44100		
L	length overall	mm	8070	8840	9225	9225		
W	Width overall	mm	2675	3100	35	80		
н	Height overall	mm	3760	3960	4380			
L1	Load center	mm		12	200			
L3	overhang front	mm	1010	1135	12	20		
L4	overhang rear	mm	910	1005	1105			
H6	ground clearance	mm	33	30	3	00		
H4	Cab height /	mm	3285	3340				
H5	frame height over cab H5	mm			37	790		
	seat height above ground	mm	1910	2040	21	195		
R1	inner turning radius	mm	460	940	7	80		
R2	outer turning radius	mm	5100	6000	63	800		
W1	front track width	mm	1898	2204	24	72		
W2	rear track width	mm	2120	2450	24	50		

AXLE LOADS										
Model		SCP160G	SCP250G	SCP300G	SCP320GS					
axle load front w/ load	kg	37184	57245	65790	71831					
axle load rear w/ load	kg	4316	4655	7310	4269					
axle load front w/o load	kg	11654	18669	20250	22623					
axle load rear w/o load	kg	13846	<b>1</b> 8231	22850	21477					

Intelligent design by SANY gives the robustness required for long service lives. Superior rear axle loads provide the required stability. Optimal weight distribution allows a counterweight design to give minimal turning circles.





#### **HEAVY-DUTY FORKLIFTS SPECIFICATIONS**

#### S. 06 | 07



#### ENGINE

For each heavy-duty forklift, SANY has selected an engine to deliver constant power over a wide rpm range. The vehicles are therefore capable of powerful performance at mid-range engine speeds for optimal fuel consumption and reduced noise levels.

ENGINE, TRANSMISSION & AXLES											
Model	SCP160G	SCP250G	SCP300G	SCP320GS							
engine brand		Volvo									
engine type	TAD572VE	TAD572VE TAD871VE									
displacement	5130 cm <sup>3</sup>	7700 cm <sup>3</sup>									
rated power	160 kW at 1700-2300	185 kW at 1630-2200									
max. torque	910 Nm at 1450		1160 Nm at 1200								
emission standard		EU St	age IV								
transmission brand		DA	NA								
speeds	3F / 3R	4F / 4R		3F / 3R							
transmission type	TE17310	TE14415		TE17310							
front axle model	Kessler D81		Kessler D91								
tire dimension	12.00-24	14.00-24		16.00-25							

#### **GEARBOX**


The gearboxes used are the TE series from the transmission specialist DANA. These provide smooth starts, automatic and under-load shifting, as well as fuel efficiency.

PERFORMANCE										
Model		SCP160G	SCP250G	SCP300G	SCP320GS					
rated lift capacity	t	16	25	30	32					
weight	kg	25500	36900	43100	44100					
lift speed max. w load	mm/s	350	300	250	250					
lift speed max. w/o load	mm/s	400	350	400	400					
lowering speed max. w/ load	mm/s	400	500	450	450					
lowering speed max. w/o load	mm/s	400	500	450	450					
travel speed max. w/ load	km/h	28	25	22	22					
travel speed max. w/o load	km/h	30	27	25	25					
Gradeability w/ load	%	33	41	25	24					
Gradeability w/o load	%	42	42	47	45					
cab noise	dB (A)	74	74	74	74					
lift height standard	mm	4000	4000	4000	4000					
lift height maximum (opt)	mm	6500	6000	6000	6000					

#### **HYDRAULICS**

Separate fluid systems for transmission, hydraulics and brakes/axle protect against contamination. The hydraulics of course use load-sensing, i.e the hydraulic pump delivers only the quantity and pressure of oil required. This improves fuel efficiency and avoids unnecessary heating of the oil.

		OIL- AND FUELQUA
Model		SCP160G
hydraulic oil	I	375
exhaust fluid	I	
Diesel	I	



J,A	NTITIES									
	SCP250G	SCP300G	SCP320GS							
	330									
	4	5								
	4(	00								

# **HIGHLY CAPABLE**





Standard equipment: Robust fork carrier with easily exchangeable forks, including sideshift and fork positioning.

Coil forks and other attachments available on request.



Standard equipment: Duplex mast for excellent visibility.



Duplex mast with free lift. The lifting cylinders are positioned on the side of the mast and allow an unrestricted view through the mast's open middle.

	FORK-DIMENSIONS (WIDTH – STRENGTH – LENGTH)									
SCP160G	SCP250G	SCP300G	SCP320GS							
200 x 100 x 2400	250 x 110 x 2400	300 x 110 x 2400	300 x 125 x 2400							

DUPLEX MAST WITHOUT FREELIFT IN MM												
	SCP1600	à		SCP2500	3		SCP300	G		SCP320G	iS	
lifting height	closed height	open height	lifting height	closed height	open height	lifting height	closed height	open height	lifting height	closed height	open height	
3500	3510	5210	3500	3710	5405	-	-	-	-	-	-	
4000	3760	5710	4000	3960	5905	4000	4380	6325	4000	4380	6325	
4500	4010	6210	4500	4210	6405	4500	4610	6805	-	-	-	
5000	4260	6710	-	-	-	-	-	-	-	-	-	
5500	4510	7210	5500	4710	7405	5500	5110	7805	-	-	-	
6000	4760	7710	6000	4960	7905	6000	5360	8305	6000	5380	8325	
6500	5010	8210	-	-	-	-	-	-	-	-	-	

DUPLEX MAST WITH FREELIFT IN MM															
SCP160G				SCP25	SCP250G		SCP300G SCP320GS								
lifting height	closed height		free- lift height	lifting height	closed height	open height	free- lift height	lifting height	closed height	open height	free- lift height	lifting height	closed height		free- lift height
4000	3760	5710	2050	4000	3960	5910	2050	4000	4360	6305	2000	4000	4360	6305	2000
	TRIPLEX MAST WITH FREELIFT IN MM														
4500	3490	6455	1250	-	-	-	-	-	-	-	-	-	-	-	-

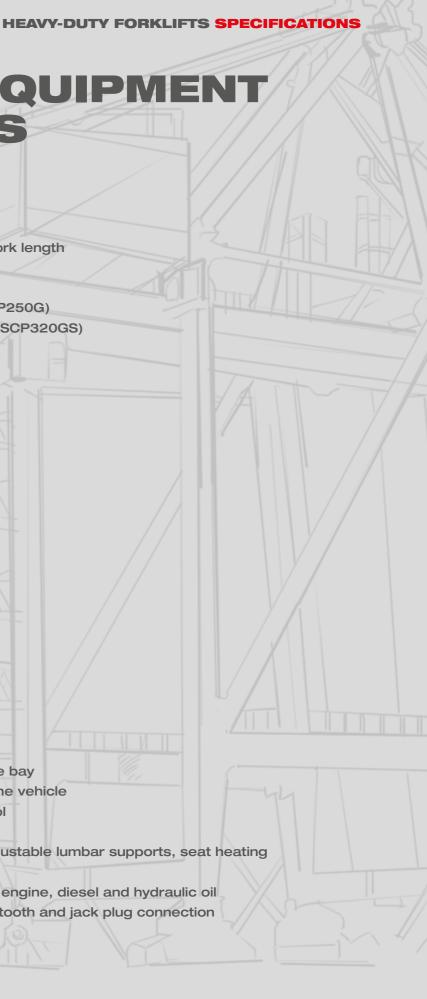
# **STANDARD EQUIPMENT AND OPTIONS**

#### STANDARD EQUIPMENT

- Duplex mast for 4000 mm lifting height
- Fork carrier with attached forks, 2400 mm fork length
- Electro-hydraulic fork sideshift
- · Electro-hydraulic fork-distance adjustment
- Electro-hydraulic cabin tilt (on SCP160G -SCP250G)
- Electro-hydraulically cabin slide (SCP300G SCP320GS)
- LED lighting system, 12 lights
- Rotating beacon
- 2-litre fire extinguisher
- Air conditioning
- · Load sensing hydraulics
- 9-inch colour display
- · Glass roof with sunblind and protective grille
- Radio ready
- Electric parking brake

#### MAIN OPTIONS

- Masts of different heights
- Duplex masts with free lift
- Triplex masts with free lift
- Reverse drive camera
- Rear distance sensors
- Tyre pressure monitoring
- All-round camera system
- · Automatic fire extinguishing system in engine bay
- · Emergency stop switches on both sides of the vehicle
- External display for daily maintenance control
- Central lubricating system
- · Air-suspension operator seat, electrically adjustable lumbar supports, seat heating
- Diesel-operated auxiliary cabin heating
- Winter package for electrical prewarming of engine, diesel and hydraulic oil
- Radio with MP3 player, SD card reader, Bluetooth and jack plug connection
- Document holder, holder for tablet PC
- Automatic engine shutdown at idling
- Adjustable speed limiter
- Additional work lights
- Special paintwork



S. 10 | 11

#### **QUALITY CHANGES THE WORLD**







## EXCEPTIONAL PERFORMANCE. EXCEPTIONAL CUSTOMER SERVICE.

Purchasing a SANY heavy-duty forklift is the beginning of a close relationship with SANY and its authorised dealerships. Service technicians at the dealerships undergo training at SANY Europe. They are able to perform regular maintenance and, in the event of breakdowns, to carry out diagnostics to quickly get your vehicle up and running again, with support from SANY-Europe customer service engineers. A wide range of spare parts is available from the central store.

ADR SANY EUROPE GmbH Sany Allee 1, D-50181 Bedburg TEL 0049 2272 90531 100 FAX 0049 2272 90531 109 MAIL info@sanyeurope.com NET www.sanyeurope.com

Not all products are available in every country. In accordance with our principle of continuous improvement, the right is reserved to change specifications and designs without prior notice. The illustrations do not necessarily show the standard version of the vehicle.



Vers.-Nr.: 02.2018