

A PORVERFUE DE COMPACT. FLEXIBLE. VERSATILE.

CONSTRUCTION MACHINERY



MINI EXCAVATORS

Engine Yanmar 3TNV88F Rated power 18.2 kW / 2200 rpm Bucket capacity 0.12 m³ Operating mass 3860 kg

SANY

For challenging tasks, you need a first-class partner

Quality comes from experience. And from new ideas. This is why we combine these two crucial factors at SANY. This is because we are one of the leading producers, having sold more than **450 000** excavators **worldwide**. This means that you can always rely on sophisticated products that have been tried and tested in practice. An impressive **5–7%** of our annual turnover is dedicated to research and development. This is why we give you not only our word, but also our extraordinary **five-year warranty** as a guarantee of how powerful and robust our products are.


450000 EXCAVATORS SOLD WORLDWIDE

5–7% TURNOVER FOR RESEARCH AND DEVELOPMENT

FIVE-YEAR Warranty *

Quality Changes the World

Applicable in certain markets, please check with your local dealer







GREAT PERFORMANCE CAN BE SO SMALL

The SANY SY35U short-tail-swing excavator is a little powerhouse. Its compact dimensions make it the perfect tool wherever power and manoeuvrability need to come together. Versatility is one of the great strengths of this "little" machine. As a true all-purpose machine, it can also be equipped with powerful attachments such as a hammer or a grapple. It thus provides maximum versatility in gala construction as well as in smaller demolition and civil engineering works, which pays off every day. Especially in the city, where there is usually little space available on construction sites, the short tail concept makes it the ideal solution for many challenges that have to be overcome every day.



TOP PROPERTIES

LESS IS MORE – AT LEAST IN TERMS OF OPERATING COSTS

The SY35U pays for itself. A versatile workhorse, it is a future-proof investment in performance, reliability and productivity. With a complete package of comprehensive technology, developed for maximum profitability.



QUALITY

Robust and durable – the most important protective elements and reinforcements as well as all access panels parts are made of high-quality metal, ideal for tough use in the construction industry.

SAFETY

No compromise – the standard safety valves on the arm and boom also ensure safe use during lifting operations. That is our added advantage when it comes to safety.

ECONOMY Efficiency or performance? Why should you have to choose?

The times when you had to pay for high performance with extremely high operating costs are over. The SY35U combines exemplary cost-effectiveness and performance. The modern drive and the load-sensing hydraulic system with variable delivery rate are designed for extremely low fuel consumption in compliance with the strict emission standard 5. With two work programs to choose from, the performance of the machine can also be specifically optimised for the task at hand.



DIMENSIONS

Compact and powerful – on the one hand a short-tail-swing excavator with small dimensions, on the other hand a small powerhouse that offers exceptional performance in its category. For quick and efficient work even in confined circumstances. The extra option of the additional counterweight combined with the long arm gives the excavator an increased range with added stability.

USER EXPERIENCE

Extremely comfortable – from easy access to the comfortable seat and the ergonomically designed controls, the driver can look forward to maximum comfort. The Bluetooth radio with integrated hands-free control further improves comfort.

COMPONENTS

Quality as standard – the SY35U already comes with extensive features as standard. This can be upgraded with additional special options and adapted to individual requirements.

ECONOMY

Economically impressive – with low fuel consumption, straightforward maintenance, low investment costs, the SY35U offers an impressive price-performance ratio in every respect. The two auxiliary control circuits and the hydraulic preparation of the quick-coupler line offer the ideal pre-equipment for almost all work and applications.

Absolute reliability – for peace of mind!

SANY's five-year warranty* gives you the assurance that you can fully count on your equipment.



* With participating partners

ouality Fully resilient – metal covers

Durability and robustness are standard features on all SANY mini excavators. For example, panels are made of metal. This makes them particularly robust – and if a accident happens during the tough everyday work on a construction site, it can usually be straightened out again quickly. Furthermore, all maintenance access points are lockable and thus offer additional protection for the interior.



EFFICIENCY, COST-EFFECTIVENESS AND USER EXPERIENCE



USER EXPERIENCE

Maintenance and servicing made easy

Carry out maintenance and inspections quickly and reliably – no problem with SANY's sophisticated service concept, where each part can be maintained from ground level. The generously sized bonnets ensure quick and easy access to all maintenance-related components. The central lubrication points enables a central supply to various bearings. In this machine, for example, the entire slewing ring can be conveniently lubricated through an opening in the upper structure.

ISER EXPERIENCE FOCUS ON DRIVER COMFORT

The generously designed cab offers operating comfort geared to practical use. For many people, it is the most important component: The comfortable driver's seat. The armrests can be adapted to any body size because they can be easily adjusted in height and thus make fatigue-free working possible. Special rubber dampers reduce vibrations and working movements. Ergonomically arranged controls round off the overall package. And finally, the integrated USB/Bluetooth radio rounds off the high-quality comfort package.

You have everything in view with the large, central display, which shows all important data and values clearly and well arranged. In addition to the basic information, the working mode, ground speed or attachment can also be set here. The next planned maintenance is also stored in the menu.



USER EXPERIENCE

Operator comfort is key

The standard air conditioning system is a real novelty in its class, so that the driver always keeps a cool head.

ECONOMY

Comprehensive and versatile

The hydraulic preparation of the quick-coupler line and the two proportional auxiliary lines enable easy adaptation to the various attachments. The safety valves are already included in the standard offering.



COMPONENTS

Many good things – from the ground up

Whether it is the engine from Yanmar, the hydraulic system from Casappa or the ground drive from Nachi, the machine is distinguished by its many brandname components and the high quality associated with them.

7 SANY

SAFETY

What is important must be protected

Safety for people and machines is ensured here not only by warning devices such as the standard rotating warning beacon and the travel alarm. The boom cylinder is also protected by a metal guarding, which prevents major damage to the cylinder. The safety valves on the arm and boom are also included as standard, and guarantee safe lifting operations.

Our highlights – the added benefits SANY offers you:

- 2 proportional auxiliary line on joystick as standard
- Double acting circuit for hydraulic quick coupler with piping
- Safety valves on arm and boom
- Air conditioning
- LED working lights
- Efficient, powerful load-sensing hydraulic system
- + Triple flange drive rollers

DIMENSIONS

Perfect stability – in every situation

The track width of 1420 mm, the low centre of gravity and the welldesigned weight distribution give the SY35U excellent stability. The additional counterweight* also allows the range to be increased when combined with the long arm, and ensures permanent stability with heavy tilt rotators. The short-tail-swing excavator design slightly alters the centre of gravity when swinging and makes it possible to work in confined spaces. The swing-boom ensures an even wider range of applications and makes it possible to work comfortably and safely parallel to building boundaries of any kind.

ECONOMY

Little things make all the difference – open to everything

For a full view, the SY35U is also available as a canopy version. It offers a perfect view outside of the work area – naturally in compliance with the current ROPS specifications.

TECHNICAL SPECIFICATIONS

ENGINE

Model	YANMAR 3TNV88F
Тур	Water-cooled, 4 cylinder, diesel engine with turbulence chamber fuel injection
Exhaust emissions	Stage V
Rated power	18.2 kW / 2 200 rpm
Max. torque	91.4 Nm / 1 320 rpm
Displacement	1 642 ccm
Batteries	1 × 12 V / 80 Ah

HYDRAULIC SYSTEM

Mainpump	Variable displacement axial piston pump
Max. oilflow	88 l/min
Travelmotor	Variable displacement axial piston motor
Rotation device	Axial piston motor
Max. oilflow (AUX1)	45 l/min

SERVICE REFILL CAPACITIES

Fuel tank	50	
Engine coolant	6.5 I	
Engine oil	6.7 I	
Drive (per side)	0.7	
Hydraulicsystem	55 I	
Hydraulic oil tank	40	

PERFORMANCE

Swingspeed	9 rpm
Max. travel speed	High 4.5 km/h, slow 2.4 km/h
Max. travel force	42.5 kN
Gradeability	30°
Bucket capacity	0.12 m ³
Groundpressure	0.32 kg/cm ²
Bucket digging force ISO	30.4 kN
Arm digging force ISO	18.2 kN

UNDERCARRIAGE AND UPPER STRUCTURE

Boom length	2540 mm
Arm length	1 400 mm / 1 650 mm optional
Bottomrollers	4
Rotation device	Axial piston motor with planetary gear running in oil bath and single-row slewing ring. Spring-loaded slewing gear parking brake, hydraulically released.
Undercarriage	Reinforced undercarriage with larger dimensions. Welded drive frame in box design made of special material. Side frame welded to the drive frame.

RELIEF VALVE SETTINGS

Implement circuit	245 bar
Swing circuit	206 bar
Travle circuit	245 bar
Pilot pressure	35 bar

OPERATING MASS

SY35U

3 860 kg

LIFTING CAPACITIES OF LOWER DOZER BLADE*

				Radiu	IS			Digging	reach
		2.0	m	3.0 r	3.0 m		4.0 m		Maximal
Load point height	t	⋗─₽))))	
4.0 m	kg							803	660
3.0 m	kg					818	503	688	458
2.0 m	kg			1000	762	855	491	667	386
1.0 m	kg			1447	703	1036	468	695	364
Ground line	kg			1650	669	1 137	452	787	371
- 1.0 m	kg	2372	1 245	1631	665	1082	451	999	431
- 2.0 m	kg	2057	1 287	1 217	691			1 0 2 3	620

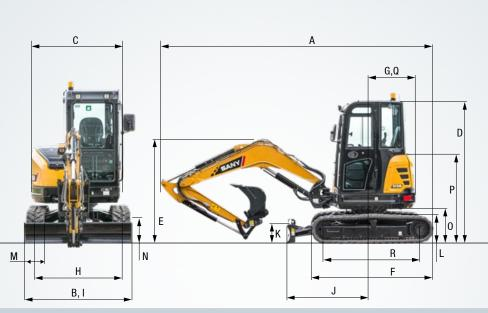
LIFTING CAPACITIES OF UPPER DOZER BLADE*

k				Radiu	IS			Digging	reach
		2.0	m	3.0 n	n	4.0 ı	n	Maxir	nal
Load point height				≻)		∍	
4.0 m kg								704	660
3.0 m kg						534	503	486	458
2.0 m kg				817	762	522	491	411	386
1.0 m kg				755	703	499	468	387	364
Ground kg line				720	669	482	452	398	371
-1.0 m kg	-	1377	1 245	717	665	482	451	459	431
-2.0 m kg	-	1 423	1 287	743	691			665	620

* for standard arm with 1400 mm

DIMENSIONS (TRANSPORT)

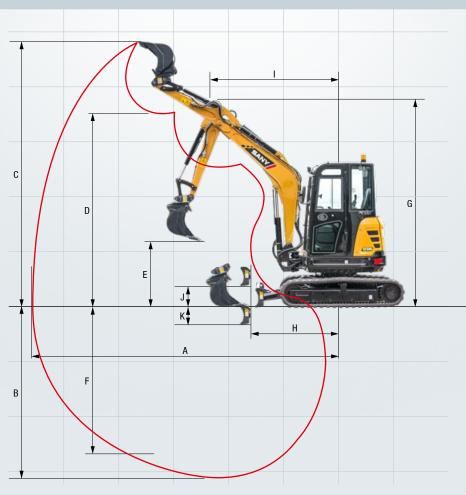
A	Transport length	4915 mm
В	Transport width	1720 mm
С	Overall width of upper structure	1 548 mm
D	Height over cabin/ROPS	2515 mm
Е	Height of Boom – transport	1 800 mm
F	Overall length of crawler	2155 mm
G	Tail length	860 mm
Н	Track gauge	1 420 mm
I	Undercarriage width (blade)	1720 mm
J	Horizontal distance to blade	1 500 mm
Κ	Blade height	350 mm
L	Track height	520 mm
Μ	Track pads width	300 mm
Ν	Min. ground clearance	295 mm
0	Counterweigth clearance	560 mm
Р	Engine cover height	1 550 mm
Q	Tail swing radius	860 mm
R	Center distance of tumblers	1 670 mm



WORKING AREA

Α	Max. digging reach	5465 mm
В	Max. digging depth	3105 mm
С	Max. digging height	4855 mm
D	Max. dumping height	3460 mm
Е	Min. dumping height	1 210 mm
F	Max. vertical digging depth	2700 mm
G	Overall height over arm by min. swing radius	3690 mm
Н	Arm head distance with work	
	equipment retracted as far as possible	1955 mm
I	Swing radius by max. boomswing (L)	2245 mm
	Swing radius by max. boomswing (R)	2140 mm
	Min. swing radius	2 475 mm
J	Max. clearance when blade up	375 mm
Κ	Max. depth of blade down	370 mm
L	Offset boom (L)	645 mm
	Offset boom (R)	725 mm
	Max. boom-swing angle (L)	57°
	Max. boom-swing angle (R)	63°





The SY35U – already well equipped with high-quality features as standard

Productive and concentrated work is only possible with the right equipment. The SY35U leaves practically nothing to be desired here.



OPERATORS COMFORT / CABINE

Heater	٠
Manual air condition system*	•
USB/Bluetooth Radio	•
Armrests (adjustable)	•
12v outlets	•
Wiper	•
Sprayer f. wiper	•
AUX 1 on joystick	•
AUX 2 on joystick	•
8 stored hydraulic settings for attachments	•

SAFETY

Battery master switch	•
Beaconlamp	•
Lockable hoods	•
Emergency lowering	•

HYDRAULIC SYSTEM

Swing brake	•
2 speed travel	•
Hydr. Pre-pressure operating joysticks	•
Mainfilter	•

WORKING LIGHTS

Lights front (LED)	٠
Lights - boom (LED)	٠

UNDERCARRIAGE

Rubber tracks	•
Cylinder guardes – dozer blade	•
Holes/loops for fixing	•

ENGINE/ENGINE COMPARTMENT

Auto idle	•
Diesel filter	•
Dehydr. for fuelsystem	•
Cage or storage for grease gun	•

WORKING EQUIPMENT

Boom and arm load holding valves with overload indicator	•
Double acting circuit for hydraulic quick coupler with piping	•
Breaker&Shear line proportional on joystick with piping	•
Rotation line proportional on joystick with piping	•
Flow adjustment for attachments	•
Dozer blade	•
Cylinder guardes – boom	•
Additional counterweight	•
1.65 m long arm	•
Blade safety valve	•

Standard equipment Special option

The standard and special options differ depending on the country in which the crawler excavator is delivered. If you have any questions, please contact your dealer directly. * The air conditioner contains fluorinated greenhouse gases: Refrigerant type: HFC-134a, Global warming potential: 1 430, Quantity: 0.625 kg, CO₂e: 0.89 t

Parts supply – quick and reliable

With the purchase of a SANY mini excavator you have made an investment in the future. Fast availability of spare parts is your guarantee of minimal downtimes and failure times.



SANY SERVICE

A SERVICE YOU CAN RELY ON

Just as we do with our excavators, we also demand high quality and reliability of our service products. This underlines our equipment's performance in terms of their durability and their excellent price-performance ratio. After all, maintenance is crucial for efficiency, cost-effectiveness and safety. Your SANY dealer is happy to help you with a comprehensive range of services to ensure that your machine continues operating efficiently in the long term.

SANY – flexible, fast and always there for you

Rapid assistance, tailored advice and a reliable supply of original parts – that is what we mean by a premium service.

GERMANY

Cologne



The added benefits SANY offers you:

- + Fast supply thanks to the central warehouse near Cologne
- More than 15,000 spare parts to make your machine highly reliable
- Expert knowledge for optimal supply for your machine

Detailed information in black and white

Handbooks and documents are available for all SANY mini excavators, and these can help you with operation, maintenance, servicing and repairs. These include operating and maintenance instructions and technical specifications.

HIGHLIGHTS **SY35U**



THE LITTLE ONE WHO OVERCOMES BIG THINGS

Precise results and reliable high performance, getting down to work even in confined spaces – the SY35U offers everything you expect from a mini excavator. It is robust, easy to use and, thanks to its excellent performance data, suitable for all types of excavation work.

ROBUST AND DURABLE

The most important protective elements and reinforcements as well as all cladding parts are made of **robust metal**. **Robotmanufactured weld seams** guarantee a long service life under all conditions.

EXTREMELY COMFORTABLE

Impressively simple control thanks to the **large display** and the **various working modes** – combined with the comfort of an **air conditioning system**.

NO COMPROMISE

In order to provide **the best possible pro**tection for both people and machines, devices such as cylinder guard plates are already integrated. It goes without saying that the platform is FOPS/TOPS certified.

COMPACT POWER

In its performance class, the SY35U is an outstanding powerhouse with the small dimensions of a short-tail swing excavator. The swivel bracket further increases flexibility.

ECONOMIC

The low **fuel consumption in compliance with Stage 5**, the intelligent load-sensing hydraulic system and the option of purchasing the SY35U as a canopy are all impressive as a complete package with an excellent price-performance ratio.

QUALITY AS STANDARD

High-quality components from brand manufacturers guarantee top performance and a high level of operational safety – also for the **extensive standard equipment**, which includes several **LED work lights**.

TECHNICAL HIGHLIGHTS

Engine	YANMAR 3TNV88F
Rated power	18.2 kW / 2200 rpm
Max. torque	91.4 Nm / 1 320 rpm
Max. travel speed	4.5 km/h
Swingspeed	9 rpm
Mainpump	Variable displ. axial piston pump
Max. oilflow	88 l/min

Not all products are available in all markets. As part of our continuous improvement process, we reserve the right to modify specifications and designs without giving prior notice. The figures may contain additional options.



SANY EUROPE GmbH Sany Allee 1 D-50181 Bedburg fon +49 2272 90531 100 fax +49 2272 90531 109 info@sanyeurope.com www.sanyeurope.com